Innovative Infrared Imaging.



T E L' 🌀 P S

HIGH-SPEED INFRARED CAMERAS.

The FAST-IR series includes the fastest infrared cameras available on the market. To analyze dynamic events, the FAST-IR infrared cameras allow high-speed thermal imaging with an impressive temporal resolution at a rapid frame rate. These high-performance infrared cameras are extremely sensitive, and therefore enable the detection of challenging targets.

KEY BENEFITS

ULTRAHIGH FRAME RATE

High performance electronics produce thermal images at rates of up to 3 100 fps, depending on the model. Sub-windows can even be acquired at rates higher than 100 000 fps.

HIGH-SPEED INTERNAL MEMORY

Up to 32 GB memory procures reliable recording.

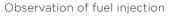
HIGH SENSITIVITY


Temperature differences as small as 18 mK are detectable.

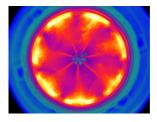
ADVANCED CALIBRATION


Unique proprietary real-time processing of infrared images including NUC, radiometric temperature, automated exposure control (AEC) and enhanced highdynamic-range imaging (EHDRI). With these unique features, scientists benefit from ease of use and operation flexibility while getting accurate measurements over the entire camera's operation range.


EXAMPLES OF TYPICAL USES















Tensile testing of a steel rod











TECHNICAL SPECIFICATIONS

MIDWAVE SERIES						
SPECIFICATIONS	FAST M1 <i>k</i>	FAST M2 <i>k</i>	FAST M3k			
DETECTOR TYPE	Cooled InSb	Cooled InSb	Cooled InSb			
SPECTRAL RANGE	1.5 μm to 5.4 μm	1.5 μm to 5.4 μm	1.5 μm to 5.4 μm			
SPATIAL RESOLUTION	640 × 512 pixels	320 × 256 pixels	320 × 256 pixels			
DETECTOR PITCH	25 μm	30 µm	30 µm			
OPTICAL APERTURE	F/2.5	F/2.5	F/2.5			
MAXIMUM FRAME RATE	1 012 Hz	1 910 Hz	3 100 Hz			
MAXIMUM FRAME RATE IN SUBWINDOW	11 000 Hz @ 64 × 64 40 000 Hz @ 64 × 8	78 600 Hz @ 64 × 8 90 000 Hz @ 64 × 4	100 000 Hz @ 64 × 4			
TYPICAL NETD	25 mK	25 mK	25 mK			
MIN. EXPOSURE TIME	0.27 μs to full frame rate	$1\mu s$ to full frame rate	$1\mu s$ to full frame rate			
LENS MOUNT	Bayonet interface	Bayonet interface	Bayonet interface			
SPECIFICATIONS	FAST M350	FAST M100 <i>k</i>	FAST M200			
DETECTOR TYPE	Cooled InSb	Cooled MCT	Cooled MCT			
SPECTRAL RANGE	1.5 μm to 5.4 μm	3 μm to 4.9 μm 1.5 μm to 5.1 μm				
SPATIAL RESOLUTION	640 × 512 pixels	640 × 512 pixels	640 × 512 pixels			
DETECTOR PITCH	15 μm	16 μm	15 μm			
OPTICAL APERTURE	F/3 (other av.)	F/4	F/3			
MAXIMUM FRAME RATE IN FULL WINDOW	355 Hz	115 Hz	210 Hz			
MAXIMUM FRAME RATE IN SUBWINDOW	672 Hz @ 320 × 256 4 980 Hz @ 132 × 4	120 000 Hz @ 64 × 2	5 600 Hz @ 136 × 2			
TYPICAL NETD	20 mK	17 mK	18 mK			
MIN. EXPOSURE TIME	0.5 μs to full frame rate	0.2 μs to full frame rate	0.17 μs to full frame rate			
LENS MOUNT	Bayonet interface	Bayonet interface	Bayonet interface			



Pulsed detonation rocket engine.



Projectile impact on the back of a composite material.

TECHNICAL SPECIFICATIONS

LONGWAVE SERIES				
SPECIFICATIONS	FAST L200			
DETECTOR TYPE	Cooled MCT			
SPECTRAL RANGE	7.7 μm to 9.3 μm			
SPATIAL RESOLUTION	640 × 512 pixels			
DETECTOR PITCH	15 μm			
OPTICAL APERTURE	F/2			
MAXIMUM FRAME RATE IN FULL WINDOW	234 Hz			
MAXIMUM FRAME RATE IN SUBWINDOW	17 200 Hz @ 160 × 2			
TYPICAL NETD	22 mK			
MIN. EXPOSURE TIME	0.2 μs to full frame rate			
LENS MOUNT	Threaded interface			

LN2 SERIES				
SPECIFICATIONS	FAST M1 <i>K-LN</i>			
DETECTOR TYPE	Cooled InSb			
SPECTRAL RANGE (FPA)	1.5 μm to 5.4 μm			
SPATIAL RESOLUTION	640 × 512 pixels			
DETECTOR PITCH	25 μm			
OPTICAL APERTURE	F/2.5			
MAXIMUM FRAME RATE IN FULL WINDOW	1012 Hz			
MAXIMUM FRAME RATE IN SUBWINDOW	40 000 Hz @ 64 × 8			
TYPICAL NETD	25 mK			
MIN. EXPOSURE TIME	$0.27\ \mu s$ to full frame rate			
LENS MOUNT	Bayonet interface			

VERY LONG WAVE SERIES						
SPECIFICATIONS	FAST V1 <i>k</i>	FAST V350	FAST V500			
DETECTOR TYPE	Cooled SLS	Cooled SLS	Cooled SLS			
SPECTRAL RANGE	7.5 μm to 11.5 μm	7.5 μm to 11.5 μm	7.5 μm to 11.5 μm			
SPATIAL RESOLUTION	640 × 512 pixels	320 × 256 pixels	640 × 512 pixels			
DETECTOR PITCH	25 μm	30 µm	25 μm			
OPTICAL APERTURE	F/2	F/2	F/2			
MAXIMUM FRAME RATE IN FULL WINDOW	1 012 Hz	345 Hz	500 Hz			
MAXIMUM FRAME RATE IN SUBWINDOW	2 400 @ 320 × 256 40 000 Hz @ 64 × 8	14 100 Hz @ 128 × 8	17 000 Hz @ 64 × 8			
TYPICAL NETD	30 mK	25 mK	30 mK			
MIN. EXPOSURE TIME	0.27 μs to full frame rate	5.1 μs to full frame rate	0.27 μs to full frame rate			
LENS MOUNT	Threaded interface	Threaded interface	Threaded interface			

HD & SUPER HD SERIES							
SPECIFICATIONS	FAST M3Shd	FAST M2Shd	FAST M200hd	FAST M100hd			
DETECTOR TYPE	Cooled InSb						
SPECTRAL RANGE	1.5 μm to 5.4 μm		1.5 μm to 5.4 μm (3 to 5 μm optional)				
SPATIAL RESOLUTION	1920 × 1536 pixels	1520 × 1536 pixels	1280 × 1024 pixels	1280 × 1024 pixels			
DETECTOR PITCH	10 μm						
OPTICAL APERTURE	F/3						
MAXIMUM FRAME RATE IN FULL WINDOW	90 Hz	50 Hz	180 Hz	100 Hz			
MAXIMUM FRAME RATE IN SUBWINDOW	2 570 Hz @ 64 × 2	1 425 Hz @ 64 × 2	2 180 Hz @ 64 × 4	1 200 Hz @ 64 × 4			
TYPICAL NETD	30 mK						
LENS MOUNT	Bayonet interface						

ABOUT US

Telops is a leading supplier of highperformance scientific infrared cameras for the defence, academic, industrial, and environmental research industries. Telops also offers R&D services for optical systems technology development.

Since its beginning in 2000, Telops has distinguished itself with the quality of its technical personnel and its innovative approach to many technological challenges in the optics field. Today, the expertise of its scientists and the performances of its infrared cameras and hyperspectral imagers are internationally recognized.



Quebec City's Château Frontenac in infrared.

FEATURES & OPTIONS

OUR INFRARED CAMERAS' KEY FEATURES & SPECS

All our FAST infrared cameras offer advanced features to address the most demanding research applications. They include:

- Rotary-stirling closed cycle sensor cooling
- Blackbody-free permanent calibration (up to 150 °C)
- Calibration up to 2500 °C (optional)
- High-speed internal memory buffer: up to 32 GB (optional)
- Gig-E
- Camera Link
- Trigger In, Trigger Out
- SDI, GPS, IRIG-B, RS232 and thermistor ports
- Lock-In (optional)

- Automatic exposure control (AEC)
- Enhanced high-dynamic-range imaging (EHDRI)
- 16 bits dynamic range
- Weight w/o lens: < 6 kg
- Size w/o lens: 12.6" × 7.8" × 6.9" (321 × 199 × 176 mm)
- Operational Vibration: IEC-60068-2-64
- Operational Shock: IEC-60068-2-27

OUR INFRARED CAMERAS' LENS OPTIONS

Telops offers a variety of lens options depending on your camera configuration using either a flanged, threaded, or bayonet mount interface.

Customized optics are available, as well as many accessories such as telescopes and microscopes.

FOR MORE INFORMATION | TELOPS.COM

TELOPS HEADQUARTERS contact@telops.com Tel.: +1 (418) 864-7808 TELOPS USA vince.morton@telops.com Tel.: +1 (831) 419-7507 TELOPS EUROPE eric.guyot@telops.com Tel.: +33 1 70 27 71 34 TELOPS CHINA vincent.farley@telops.com Tel.: +1 (418) 264-7805